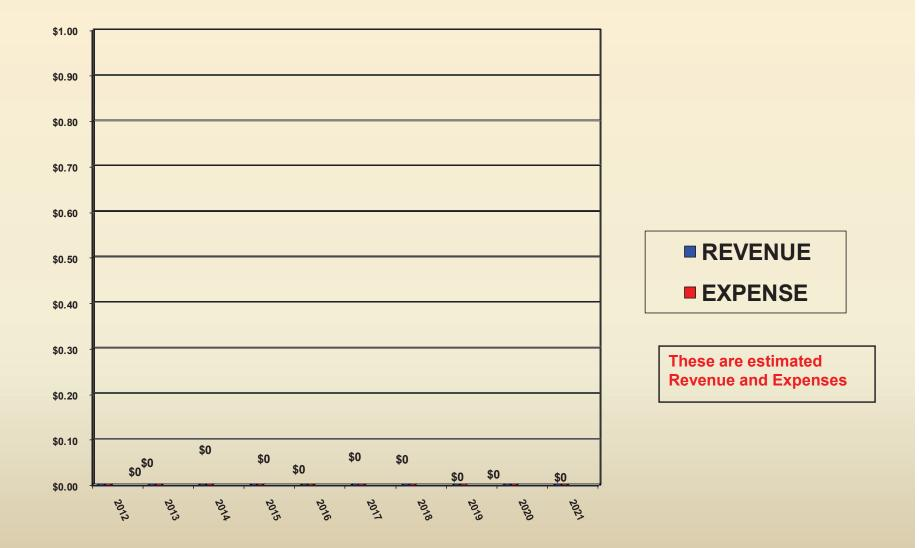
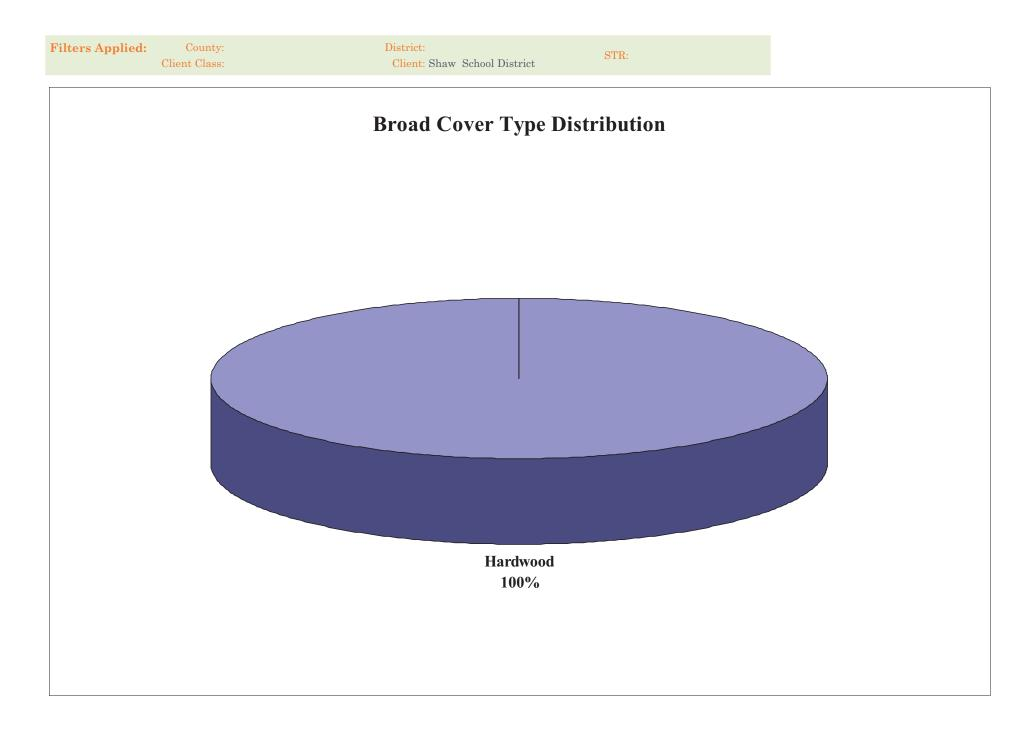
Stand Activity Summary for Shaw School District						Filters Applied: County: Client Class: District: Client: Shaw School District STR: Activity: Year: 2012 Through 2021				
STR	Strata	Stand	Activity		Acre	Est. Cost	Est. Revenue			
			Уеа	lv Totals	0	\$0.00	\$0.00			
				nd Totals	0	\$0.00	\$0.00			

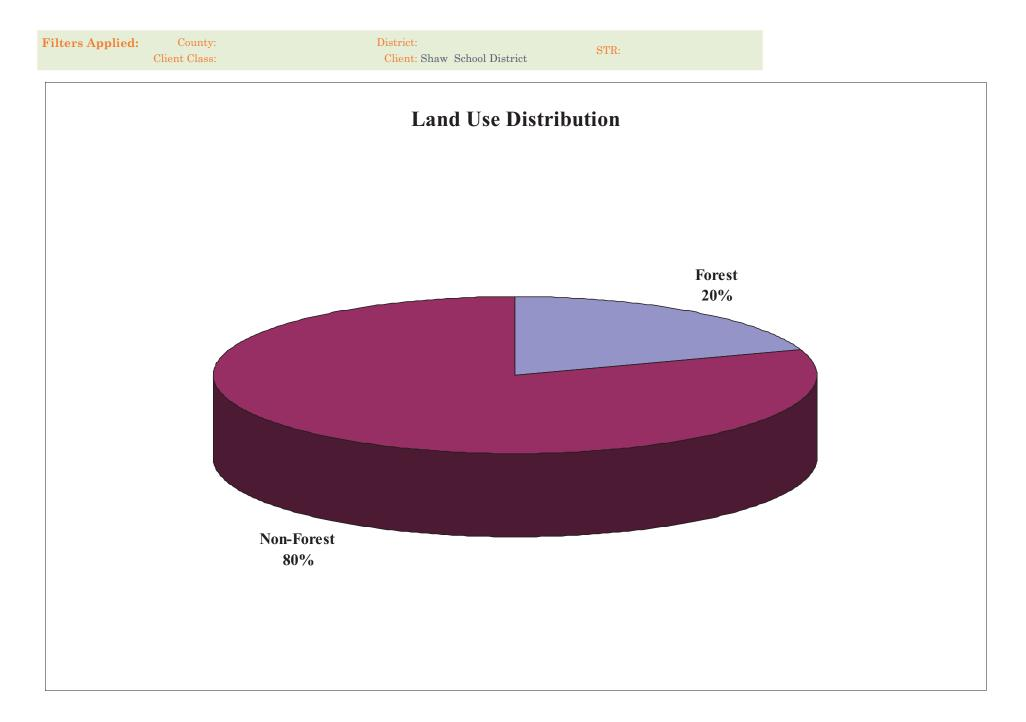
Stand Activity Summary for Shaw School District						Filters Applied: County: Client Class: District: Client: Shaw School District STR: Activity: Harvest Year: 2012 Through 2021				
STR	Strata	Stand	Activity	Ac	cre	Est. Revenue				
		_								
			Yearly Totals		0	\$0.00	\$0.00			
			Grand Totals		0	\$0.00	\$0.00			

Property Activities Report							Filters Applied: County: Client Class: District: Client: Shaw School District STR: Year: 2012 Through 2021		
Client Name	Plan Year	STR	Act. Name	Method	Practice A	pplication	Est. Cost	Act. Object	Est. Miles
						tals	\$0.00		0
						ary for 'Plan` tals	Year' = \$0.00		0
				Summ	nary for	. 1	¢0.00		0
					Tota	als	\$0.00		0
Grand Totals							\$0.00		0

SHAW SCHOOL DISTRICT REVENUE – EXPENSES 2012-2021

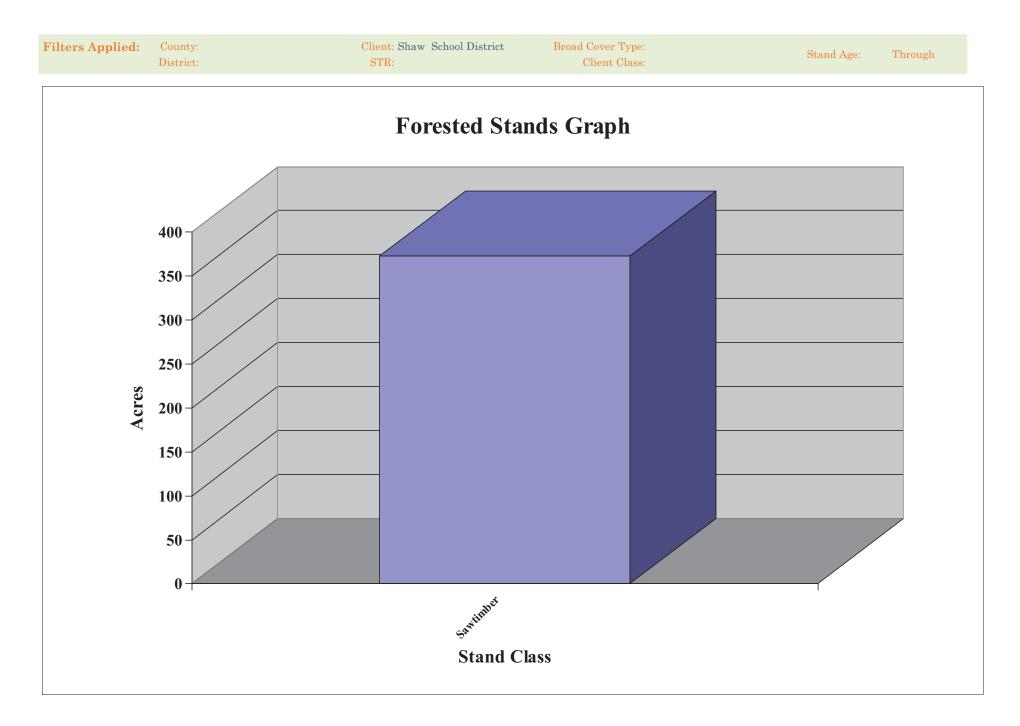






Wednesday, January 25, 2012







Wednesday, January 25, 2012